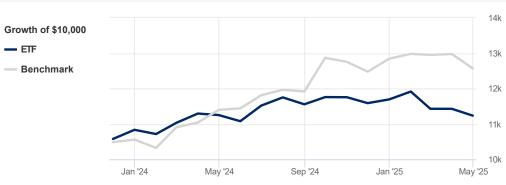
AGF Emerging Markets ex China Fund (NEOE:AEMX) Printed on May 15, 2025

April 30, 2025

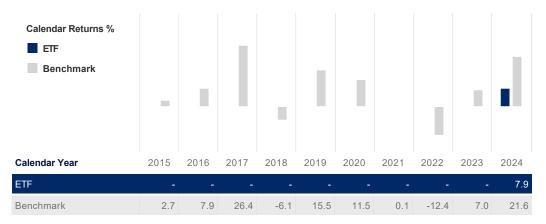
Benchmark Dow Jones Emerging Markets TR Index (C\$)

Performance Analysis



Trailing Returns %	YTD	1 Mth	3 Mth	6 Mth	1 Yr	3 Yr	5 Yr	10 Yr S	. Incep*
ETF	-3.9	-1.7	-5.7	-4.4	-0.1	-	-	-	7.0
Benchmark	-2.1	-3.1	-3.2	-1.5	10.3	7.8	7.3	5.3	6.8
Value Added	-1.8	1.4	-2.5	-3.0	-10.4	-	-	-	0.3

*Simulated performance since inception on October 2, 2023



Investment Objective


The Fund seeks to provide capital growth. It invests primarily in equity securities of companies that are located in, or with significant business interests in emerging market countries outside of China.

Statist	ics	April 30, 2025		
Annualized Fixed Incor		ETF 7.7% ETF	Benchmark 10.0% Benchmark	
YTM Credit Quali Average Ma			-	- -
Risk R	lating	April 30, 2025		
Low	Low to Medium	Medium	Medium to High	Hiah

The chart above shows the volatility level of the ETF (based on standard deviation of the ETF's total returns since inception).

Portfolio Allocations

Asset Allocations



Sector Allocations

Top Holdings

Top Holdings	% Assets
Total percentage of top 10 holdings	-
Total number of holdings	-

