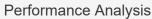
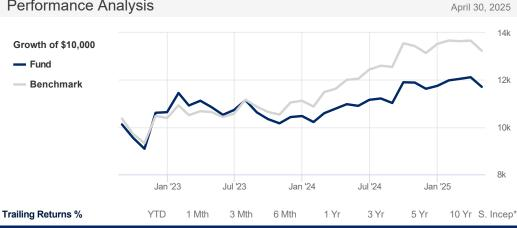
## AGF Emerging Markets Strategic Equity Fund Ser P (AGF10450)

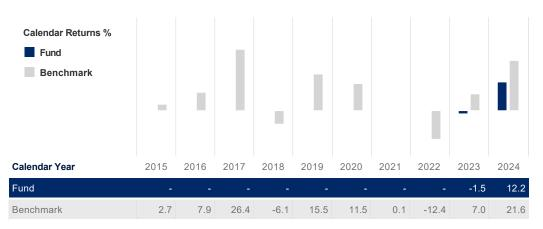
Benchmark Dow Jones Emerging Markets TR Index (C\$)





Fund	-0.4	-3.4	-2.3	-1.5	6.7	-	-	-	5.2
Benchmark	-2.1	-3.1	-3.2	-1.5	10.3	7.8	7.3	5.3	6.8
Value Added	1.8	-0.2	0.9	-0.1	-3.6	-	-	-	-1.5

\*Simulated performance since inception on June 22, 2022



## Investment Objective

The Fund's objective is to seek to provide superior risk-managed capital growth. It invests primarily in units of underlying mutual funds and ETFs that provide exposure to shares of companies that are located or active mainly in emerging market countries.

Printed on May 15, 2025

Statistics		April 30, 2025	
Annualized Standar Fixed Income YTM	rd Dev	Fund 9.9% Fund	Benchmark 10.0% Benchmark
Credit Quality Average Maturity		:	-
Risk Rating	l	A	pril 30, 2025
Low	Medium		High

The chart above shows the volatility level of the fund (based on standard deviation of the fund's total returns since inception).

## Portfolio Allocations



Sector Allocations
Other
Exchange Traded Fund
Sensitive
Technology
Industrial Goods
Consumer Services
Energy
Telecomunication
Defensive
Cash & Equivalent
Consumer Goods
Health Care
Cyclical
Financial Services
Filialicial Services

September 30, 2024

## **Top Holdings**

62.3% 62.3% 20.0% 16.4% 1.3% 1.3% 0.7% 0.3% 10.6% 7.1% 2.6%

0.9%

7.2%

61%

1.1%

	%
Top Holdings	Assets
AGF Emerging Markets ex China Fund ETF (AEMX)	63.53%
AGF China Focus Fund Series F	31.83%
Cash and Cash Equivalents	4.64%
Total percentage of top 10 holdings	100.00%
Total number of holdings	3

Real Estate

