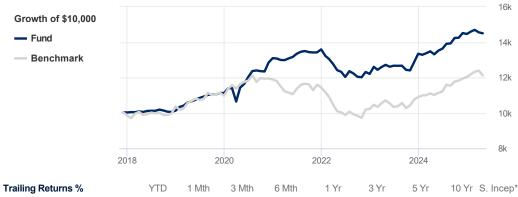
Canso Broad Corporate Bond Fund Class O (CIC129O) Printed on May 13, 2025

April 30, 2025

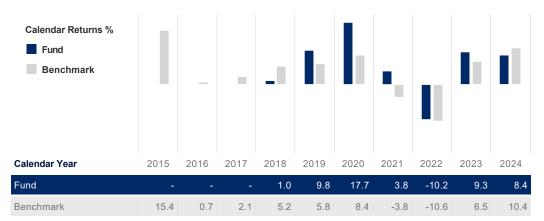
Benchmark ICE BofA Global Corporate Index TR CAD

Performance Analysis



Fund	0.3	-0.4	-0.7	1.8	8.9	5.3	4.9	-	5.1
Benchmark	0.8	-2.2	-0.6	2.5	10.0	6.3	0.8	3.4	5.2
Value Added	-0.5	1.8	-0.1	-0.7	-1.1	-1.0	4.0	-	0.0

*Simulated performance since inception on October 18, 2017



Investment Objective

Statistics	A	pril 30, 2025
	Fund	Benchmark
Annualized Standard Dev	3.6%	4.6%
Fixed Income	Fund	Benchmark
YTM	-	-
Credit Quality	-	-
Average Maturity	-	-
Risk Rating	A	pril 30, 2025


The chart above shows the volatility level of the fund (based on standard deviation of the fund's total returns since inception).

Medium

High

Portfolio Allocations

Asset Allocations



Sector Allocations



Low

Top Holdings	% Assets
Total percentage of top 10 holdings	-
Total number of holdings	-

